

Clinical Policy: Implantable Intrathecal or Epidural Pain Pump

Reference Number: PA.CP.MP.173

Effective Date of Last Revision: 01/24

Coding Implications
Revision Log

Date of Last Revision: 01/2024

Description

An implantable, intrathecal drug delivery system consists of an implanted pump and catheter that delivers a drug directly into the spinal fluid. The device can be programmed for continuous or variable rates of infusion. Intrathecal drug delivery systems offer an invasive alternative for the long-term management of select patients with intractable pain.

Refer to PA.CP.PHAR.149 Intrathecal Baclofen (Gablofen, Lioresal) for requests for Baclofen. Refer to the PA.CP.MP.107 Durable Medical Equipment (DME) section on Pumps for criteria for other indications.

Policy/Criteria

- I. It is the policy of Pennsylvania Health and Wellness® (PHW), that a preliminary trial of epidural or intrathecal administration of an opioid drug is medically necessary when all of the following criteria are met:
 - **A.** Request is for either of the following indications:
 - 1. Chronic intractable pain of malignant origin when all of the following criteria is met:
 - a. Inadequate response to, or intolerable side effects from, noninvasive methods of pain control such as systemic opioids;
 - b. Life expectancy > three months;
 - c. No evidence of epidural metastatic lesion(s) or tumor encroachment of the thecal sac by imaging;
 - 2. Chronic intractable pain of nonmalignant origin (e.g. failed back surgery syndrome, complex regional pain syndrome) when all the following criteria are met:
 - a. Pathology for the pain has been identified;
 - b. Life expectancy is > three months;
 - c. Failure or inability to tolerate other conservative treatment methods, including but not limited to, systemic pharmacotherapy, physical therapy, behavioral health treatment for pain, and appropriate nonsurgical treatment;
 - d. Compliance with previous attempts to treat the condition;
 - e. A psychological evaluation confirms a mental health condition is not a major contributor to chronic pain symptoms;
 - f. Active participation in psychotherapeutic interventions (e.g. cognitive behavioral therapy, relaxation training, biofeedback, coping skills training, stress management);
 - g. Further surgical intervention or other treatment is not indicated or likely to be effective:
 - h. Prior to the trial, systemic opioids have been weaned by at least 50%;
 - i. Opioid induced hyperalgesia has been ruled out as a possible cause of the chronic pain symptoms.
 - **B.** None of the following contraindications:
 - 1. Known allergies to materials in the implant;



Implantable Intrathecal or Epidural Pain Pump

- 2. Active alcohol or drug abuse, including but not limited to opioid addiction and intravenous drug abuse;
- 3. Diagnosis of dementia or psychosis;
- 4. Active systemic infection;
- 5. Active infection at the site of implantation.
- II. It is the policy of PHW that *implantation of a permanent epidural or intrathecal pain pump* to administer an opioid drug, alone or in combination with other non-opioid drugs, is medically necessary when all of the following criteria are met:
 - A. Request is for either of the following indications:
 - 1. Chronic intractable pain of malignant origin when the above criteria for the preliminary trial are met, and all of the following:
 - a. The trial provided $\geq 50\%$ reduction in pain with minimal side effects;*
 - b. Body size is sufficient to support the weight and bulk of the device;
 - c. No other implanted programmable devices for which the interaction between devices may inadvertently change the prescription;
 - d. No known allergy or hypersensitivity to the drug being used;
 - 2. Severe chronic pain of non-malignant origin when the above criteria for the preliminary trial is met and all of the following:
 - a. Preliminary trial provided $\geq 50\%$ reduction in pain and increase in function with minimal side effects;
 - b. There is a plan in place to continue to wean systemic opioids;
 - c. No active coagulopathy;
 - d. Body size is sufficient to support the weight and bulk of the device;
 - e. No other implanted programmable devices for which the interaction between devices may inadvertently change the prescription;
 - f. No known allergy or hypersensitivity to the drug being used;
 - g. No evidence of increased intracranial pressure;
 - h. No spinal anomalies that may complicate the implantation and fixation of a catheter for drug delivery;
 - i. Continued active participation in any behavioral health or psychological treatment modalities.
 - B. None of the following contraindications:
 - 1. Known allergies to materials in the implant;
 - 2. Active alcohol or drug abuse, including but not limited to opioid addiction and intravenous drug abuse;
 - 3. Diagnosis of dementia or psychosis;
 - 4. Active systemic infection;
 - 5. Active infection at the site of implantation.

*Note: The trial requirement for a percutaneous intrathecal or epidural drug delivery system for pain of malignant origin may be reviewed by a medical director on a case-by-case basis for instances of advanced disease, when survival time is limited, or considered high risk for procedures.

Implantable Intrathecal or Epidural Pain Pump



Background

Chronic pain is often defined as pain that persists longer than six months. The American Society of Interventional Pain Physicians (ASIPP) defines chronic pain as, "a complex and multifactorial phenomenon with pain that persists six months after an injury and/or beyond the usual course of an acute disease or a reasonable time for a comparable injury to heal, that is associated with chronic pathologic processes that cause continuous or intermittent pain for months or years, that may continue in the presence or absence of demonstrable pathology and may not be amenable to routine pain control methods with healing never occurring." Numerous health conditions can cause chronic pain, including, but not limited to, chronic cancer pain, failed back surgery syndrome, complex regional pain syndrome, diabetic neuropathy, and post-herpetic neuralgia.²

Opioid therapy for the treatment of chronic non-cancer pain is controversial, due to insufficient evidence of long-term efficacy and the risk of serious harm, including addiction and abuse, especially in the context of the ongoing opioid epidemic in the United States. For patients with chronic non-cancer pain, opioids should only be used when other potentially effective and safer therapies have not provided sufficient pain relief or experience intolerable side effects, and pain is adversely affecting a patient's function and/or quality of life. The potential benefits of opioid therapy should outweigh potential harms. Opioids should be combined with non-opioid pharmacotherapy and nonpharmacologic therapies as appropriate.⁷

Intrathecal therapy offers an invasive alternative for the long-term management of select patients with recalcitrant pain after all other methods have failed, including conservative and surgical treatment. Implantable intrathecal infusion systems, also referred to as intrathecal drug delivery (IDD) systems, provide targeted drug delivery to the central nervous system. They are most commonly used for cancer-related pain. Their use for management of pain of non-malignant origin is controversial and generally reserved for treatment of last resort. A number of medications are used, including opioids (e.g. morphine) or a combination of opioids along with a local anesthetic (e.g., ziconotide, clonidine.)

An implantable intrathecal drug delivery system (pain pump) consists of an implanted catheter and either a constant-flow or programmable pump. The implantation of a pump for intrathecal opioid infusion is preceded by an intrathecal or epidural trial infusion, with or without a catheter, to determine whether the patient exhibits an adequate response, consisting of a predefined improvement in pain (usually $\geq 50\%$) without intolerable adverse effects. If the trial is successful, the drug infusion system is implanted under general anesthesia. The catheter is introduced into the intrathecal space of the spine (generally at the lumbar level), tunneled subcutaneously, and typically positioned under fluoroscopic guidance so that the tip is located at the corresponding spinal level for processing the patient's pain. The catheter is connected to an infusion pump placed in a subcutaneous pocket in the abdomen.²

The literature evaluating intrathecal infusion systems for long-term management of chronic non-cancer pain is limited. Peer reviewed literature to date consists of observational studies, uncontrolled retrospective studies, case studies and systematic reviews using variable methodologies and inclusion criteria. Some studies suggest that intrathecal opioids reduce pain long-term in a small proportion of individuals with chronic, non-cancer pain, however, large randomized controlled trials are lacking.

Implantable Intrathecal or Epidural Pain Pump



There are several contraindications to implantable drug delivery systems which can be divided into absolute and relative exclusions. Absolute contraindications include systemic infections, known allergies to materials in the implant, active intravenous drug abuse, psychosis or dementia, and infection at the implantation site. Relative contraindications include an atrophied patient (underweight BMI), ongoing anticoagulation that cannot be discontinued, active bleeding, high opioid tolerance, lack of social or family support, and lack of access to medical care. Intrathecal pump placement is an elective procedure; thus one must assess all potential absolute and relative contraindications before proceeding.²²

A health technology assessment of Intrathecal Drug Delivery Systems for Noncancer Pain reported, "Compared with oral opioid analgesia alone or a program of analgesia plus rehabilitation, intrathecal drug delivery systems significantly reduced pain (27% additional improvement) and morphine consumption. Despite these reductions, intrathecal drug delivery systems were not superior in patient-reported well-being or quality of life. There is no evidence of superiority of intrathecal drug delivery systems over oral opioids in global pain improvement and global treatment satisfaction. Comparative evidence of harms was not found." 8

American Society of Interventional Pain Physicians (ASIPP)

The evidence is limited for implantable intrathecal drug administration systems in managing patients with failed back surgery syndrome. ⁹

American Society of Anesthesiologists/American Society of Regional Anesthesia and Pain Medicine

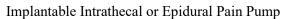
Studies with observational findings indicate that intrathecal opioid injections can provide effective pain relief for assessment periods ranging from 1 to 12 months for patients with neuropathic pain (Category B2 evidence). Consultants, ASA members, and ASRA members are equivocal with regard to whether intrathecal opioid injection or infusion should be used for neuropathic pain. However, they strongly agree that neuraxial opioid trials should be performed before considering permanent implantation of intrathecal drug delivery systems.⁶

North American Spine Society (NASS)

NASS has developed coverage recommendation on spinal intrathecal drug delivery systems for the treatment of chronic nonmalignant pain. Per NASS, the implantable infusion may benefit a small subgroup of patients with chronic nonmalignant pain and a clear spinal pathology, who have exhausted all other options to treat their symptoms. These patients should have a psychological evaluation to rule out drug and alcohol disorders and other psychological conditions.⁹

Coding Implications

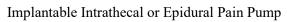
This clinical policy references Current Procedural Terminology (CPT®). CPT® is a registered trademark of the American Medical Association. All CPT codes and descriptions are copyrighted 2023, American Medical Association. All rights reserved. CPT codes and CPT descriptions are from the current manuals and those included herein are not intended to be all-inclusive and are included for informational purposes only. Codes referenced in this clinical policy are for informational purposes only. Inclusion or exclusion of any codes does not guarantee coverage.





Providers should reference the most up-to-date sources of professional coding guidance prior to the submission of claims for reimbursement of covered services.

CPT [®]	Description
Codes	
62320	Injection(s), of diagnostic or therapeutic substance(s) (eg, anesthetic, antispasmodic, opioid, steroid, other solution), not including neurolytic substances, including needle or catheter placement, interlaminar epidural or subarachnoid, cervical or thoracic; without imaging guidance
62321	Injection(s), of diagnostic or therapeutic substance(s) (eg, anesthetic, antispasmodic, opioid, steroid, other solution), not including neurolytic substances, including needle or catheter placement, interlaminar epidural or subarachnoid, cervical or thoracic; with imaging guidance (ie, fluoroscopy or CT)
62322	Injection(s), of diagnostic or therapeutic substance(s) (eg, anesthetic, antispasmodic, opioid, steroid, other solution), not including neurolytic substances, including needle or catheter placement, interlaminar epidural or subarachnoid, lumbar or sacral (caudal); without imaging guidance
62323	Injection(s), of diagnostic or therapeutic substance(s) (eg, anesthetic, antispasmodic, opioid, steroid, other solution), not including neurolytic substances, including needle or catheter placement, interlaminar epidural or subarachnoid, lumbar or sacral (caudal); with imaging guidance (ie, fluoroscopy or CT)
62326	Injection(s), including indwelling catheter placement, continuous infusion or intermittent bolus, of diagnostic or therapeutic substance(s) (eg, anesthetic, antispasmodic, opioid, steroid, other solution), not including neurolytic substances, interlaminar epidural or subarachnoid, lumbar or sacral (caudal); without imaging guidance
62327	Injection(s), including indwelling catheter placement, continuous infusion or intermittent bolus, of diagnostic or therapeutic substance(s) (eg, anesthetic, antispasmodic, opioid, steroid, other solution), not including neurolytic substances, interlaminar epidural or subarachnoid, lumbar or sacral (caudal); with imaging guidance (ie, fluoroscopy or CT)
62350	Implantation, revision or repositioning of tunneled intrathecal or epidural catheter, for long-term medication administration via an external pump or implantable reservoir/infusion pump; without laminectomy
62351	Implantation, revision or repositioning of tunneled intrathecal or epidural catheter, for long-term medication administration via an external pump or implantable reservoir/infusion pump; with laminectomy
62355	Removal of previously implanted intrathecal or epidural catheter
62360	Implantation or replacement of device for intrathecal or epidural drug infusion; subcutaneous reservoir.
62361	Implantation or replacement of device for intrathecal or epidural drug infusion; nonprogrammable pump
62362	Implantation or replacement of device for intrathecal or epidural drug infusion; programmable pump, including preparation of pump, with or without programming





CPT [®]	Description
Codes	
62365	Removal of subcutaneous reservoir or pump, previously implanted for intrathecal or epidural infusion
62367	Electronic analysis of programmable, implanted pump for intrathecal or epidural drug infusion (includes evaluation of reservoir status, alarm status, drug prescription status); without reprogramming or refill
62368	Electronic analysis of programmable, implanted pump for intrathecal or epidural drug infusion (includes evaluation of reservoir status, alarm status, drug prescription status); with reprogramming
62369	Electronic analysis of programmable, implanted pump for intrathecal or epidural drug infusion (includes evaluation of reservoir status, alarm status, drug prescription status); with reprogramming and refill
62370	Electronic analysis of programmable, implanted pump for intrathecal or epidural drug infusion (includes evaluation of reservoir status, alarm status, drug prescription status); with reprogramming and refill (requiring skill of a physician or other qualified health care professional)

HCPCS	Description
Codes	
A4300	Implantable access catheter, (e.g., venous, arterial, epidural subarachnoid, or
	peritoneal, etc.) external access
A4301	Implantable access total catheter, port/reservoir (e.g., venous, arterial, epidural,
	subarachnoid, peritoneal, etc.)
E0782	Infusion pump, implantable, nonprogrammable (includes all components, e.g., pump,
	catheter, connectors, etc.)
E0783	Infusion pump system, implantable, programmable (includes all components, e.g.,
	pump, catheter, connectors, etc.)
E0785	Implantable intraspinal (epidural/intrathecal) catheter used with implantable infusion
	pump, replacement
E0786	Implantable programmable infusion pump, replacement (excludes implantable
	intraspinal catheter)
C1772	Infusion pump, programmable (implantable)
C1755	Catheter, intraspinal
J2274	Injection, morphine sulfate, preservative free for epidural or intrathecal use, 10 mg
S0093	Injection, morphine sulfate, 500 mg (loading dose for infusion pump)

Reviews, Revisions, and Approvals	Date	Approval Date
Policy developed. Specialist reviewed.	03/19	
Added CPT codes: 62320, 62321, 62351, 62361	10/2020	12/2020
Changed "no local infection at catheter site" in trial and permanent		
placement criteria to state "no active infection." Specialist reviewed.		
References reviewed and updated.		

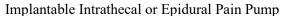
Implantable Intrathecal or Epidural Pain Pump



Reviews, Revisions, and Approvals	Date	Approval
	6/2021	Date
References reviewed and updated. Added ICD-10 codes: G90.511,	6/2021	
G90.512, and G90.513. Replaced "member" with		
"member/enrollee" in disclaimer.		
Annual review. Reference reviewed, updated, and reformatted.	7/29/2022	
Changed "review date" in the header to "date of last revision" and		
"date" in the revision log header to "revision date." Updated "Refer		
to" note. In I. added "epidural or" intrathecal administration. In I.A.1.		
added Inadequate response "to or intolerable side effects from." II.A		
added when "the above criteria for" the preliminary trial is met "and		
the following: Body size is sufficient to support the weight and bulk		
of the device; No other implanted programmable devices for which		
the interaction between devices may inadvertently change the		
prescription; No known allergy or hypersensitivity to the drug being		
used." II.A. added "Note: The trial requirement for a percutaneous		
intrathecal or epidural drug delivery system for pain of malignant		
origin may be reviewed on a case-by-case basis for instances of		
advanced disease, when survival time is limited, or considered high		
risk for procedures." II.B added "when the above criteria for the		
preliminary trial is met and all of the following." Removed duplicate		
criteria from II.B "no active infection." Updated policy title from		
"Implantable Intrathecal Pain Pump" to "Implantable Intrathecal or		
Epidural Pain Pump."		
Annual review. References reviewed and updated. ICD-10 code	10/2023	
table removed. Minor rewording with no clinical significance.		
Reviewed by external specialist.		
Annual review. Restructured and reformatted criteria section. In I.B.	01/2024	03/20/2024
and II.B. added contraindications to include known allergies to		
materials in the implant; active alcohol or drug abuse, including but		
not limited to opioid addiction and intravenous drug abuse, diagnosis		
of dementia or psychosis; active systemic infection, active infection		
at the site of implantation. Background updated with no impact to		
criteria. References reviewed and updated.		

References

- 1. Portenoy RK, Copenhaver DJ. Cancer pain management: Interventional therapies. UpToDate. www.uptodate.com. Published May 10, 2022. Accessed December 11 2023.
- 2. Intrathecal opioids for chronic noncancer pain. Hayes. <u>www.hayesinc.com</u>. Published July 29, 2022. Accessed December 11, 2023.
- 3. Swarm RA, Paice JA, Anghelescu DL, et al. Adult Cancer Pain, Version 3.2019, NCCN Clinical Practice Guidelines in Oncology. *J Natl Compr Canc Netw.* 2019;17(8):977-1007. doi:10.6004/jncn.2019.0038
- 4. Deer TR, Hayek SM, Pope JE, et al. The Polyanalgesic Consensus Conference (PACC): Recommendations for Trialing of Intrathecal Drug Delivery Infusion Therapy. *Neuromodulation*. 2017;20(2):133-154. doi:10.1111/ner.12543





- 5. Manchikanti L, Abdi S, Atluri S, et al. An update of comprehensive evidence-based guidelines for interventional techniques in chronic spinal pain. Part II: guidance and recommendations. *Pain Physician*. 2013;16(2 Suppl):S49-S283.
- 6. American Society of Anesthesiologists Task Force on Chronic Pain Management; American Society of Regional Anesthesia and Pain Medicine. Practice guidelines for chronic pain management: an updated report by the American Society of Anesthesiologists Task Force on Chronic Pain Management and the American Society of Regional Anesthesia and Pain Medicine. *Anesthesiology*. 2010;112(4):810-833. doi:10.1097/ALN.0b013e3181c43103
- 7. Rosenquist R. Use of opioids in the management of chronic non-cancer pain. UpToDate. www.uptodate.com. Published October 8, 2021. Accessed December 11, 2023.
- 8. Health Quality Ontario. Intrathecal Drug Delivery Systems for Noncancer Pain: A Health Technology Assessment. *Ont Health Technol Assess Ser.* 2016;16(2):1-77. Published 2016 Jan 29.
- 9. North American Spine Society (NASS). Intrathecal Drug Delivery Systems. NASS Coverage Policy Recommendations. Published March 2017. Updated September 25, 2019.
- 10. Hayek SM, Deer TR, Pope JE, Panchal SJ, Patel VB. Intrathecal therapy for cancer and non-cancer pain. *Pain Physician*. 2011;14(3):219-248.
- 11. Hamza M, Doleys D, Wells M, et al. Prospective study of 3-year follow-up of low-dose intrathecal opioids in the management of chronic nonmalignant pain. *Pain Med*. 2012;13(10):1304-1313. doi:10.1111/j.1526-4637.2012.01451.x
- 12. Pope JE, Deer TR, Bruel BM, Falowski S. Clinical Uses of Intrathecal Therapy and Its Placement in the Pain Care Algorithm. *Pain Pract*. 2016;16(8):1092-1106. doi:10.1111/papr.12438
- 13. Raffaeli W, Righetti D, Caminiti A, et al. Implantable intrathecal pumps for the treatment of noncancer chronic pain in elderly population: drug dose and clinical efficacy. *Neuromodulation*. 2008;11(1):33-39. doi:10.1111/j.1525-1403.2007.00140.x
- 14. Lara NA Jr, Teixeira MJ, Fonoff ET. Long term intrathecal infusion of opiates for treatment of failed back surgery syndrome. *Acta Neurochir Suppl.* 2011;108:41-47. doi:10.1007/978-3-211-99370-5
- 15. Galica RJ, Hayek SM, Veizi E, et al. Intrathecal Trialing of Continuous Infusion Combination Therapy With Hydromorphone and Bupivacaine in Failed Back Surgery Patients. *Neuromodulation*. 2018;21(7):648-654. doi:10.1111/ner.12737
- 16. Patel VB, Manchikanti L, Singh V, Schultz DM, Hayek SM, Smith HS. Systematic review of intrathecal infusion systems for long-term management of chronic non-cancer pain. *Pain Physician*. 2009;12(2):345-360.
- 17. Thimineur MA, Kravitz E, Vodapally MS. Intrathecal opioid treatment for chronic non-malignant pain: a 3-year prospective study. *Pain*. 2004;109(3):242-249. doi:10.1016/j.pain.2004.01.003
- 18. Duarte RV, Raphael JH, Sparkes E, Southall JL, LeMarchand K, Ashford RL. Long-term intrathecal drug administration for chronic nonmalignant pain. *J Neurosurg Anesthesiol*. 2012;24(1):63-70. doi:10.1097/ANA.0b013e31822ff779
- 19. Hruschak V, Cochran G, Wasan AD. Psychosocial interventions for chronic pain and comorbid prescription opioid use disorders: A narrative review of the literature. *J Opioid Manag.* 2018;14(5):345-358. doi:10.5055/jom.2018.0467



Implantable Intrathecal or Epidural Pain Pump

- 20. Majeed MH, Ali AA, Sudak DM. Psychotherapeutic interventions for chronic pain: Evidence, rationale, and advantages. *Int J Psychiatry Med*. 2019;54(2):140-149. doi:10.1177/0091217418791447
- 21. Aman MM, Mahmoud A, Deer T, et al. The American Society of Pain and Neuroscience (ASPN) Best Practices and Guidelines for the Interventional Management of Cancer-Associated Pain. *J Pain Res.* 2021;14:2139-2164. Published 2021 Jul 16. doi:10.2147/JPR.S315585
- 22. Shah N, Padalia D. Intrathecal Delivery System. In: *StatPearls*. Treasure Island (FL): StatPearls Published July 5, 2022.